

BLUE MARINE FOUNDATION

Entering the Twilight Zone: The ecological role and

importance of mesopelagic fishes

Callum M. Roberts¹, Julie P. Hawkins¹, Katie Hindle², Rod W. Wilson³ and Bethan C. O'Leary¹

¹Centre for Ecology and Conservation, University of Exeter, Penryn Campus, Cornwall, TR10 9FE, UK Email: <u>c.m.roberts@exeter.ac.uk</u> ²Department of Environment and Geography, University of York, York, YO10 5NG, UK ³Biosciences, College of Life and Environmental Sciences, University of Exeter, Exeter EX4 4QD, UK Ocean waters between 200 and 1000m deep – the Twilight Zone – sustain immense quantities of fish, believed to be greater than the combined mass of all fish living closer to the surface, that the fishing industry is keen to exploit. But their value to the planet's life support system and in climate mitigation is likely far greater than their value as food.

We must urgently protect them from fishing while we undertake research to determine their importance in global ocean processes.

1. EXECUTIVE SUMMARY

"Not everything that meets the eye is as it appears"

The above sentiment is certainly true of the ocean. Powerful and complex, the ocean dominates the Earth's global processes and supports life from the majestic to the bizarre. Most people, however, from their land-bound perspective, see the sea only as a playground backed by a vast expanse of featureless water. But the ocean has three-dimensions and holds 97% of the liveable space on the planet. What lies beneath deserves greater recognition and respect.

The ocean's three dimensions are structured. While some creatures criss-cross different depth zones, particularly deep-diving predators like whales and tuna, most life is specialised to live in particular layers. The twilight zone, between 200 m and 1,000 m, is a place where little sunlight penetrates. It is one of the least understood places on the planet because it is so vast and difficult to study. The creatures glimpsed there stretch the bounds between reality and fantasy. Nonetheless, it could be one of the most important parts of the global ocean for life on Earth and human wellbeing.

1.1 WHY THE TWILIGHT ZONE MATTERS

The twilight zone, referred to by scientists as the mesopelagic, constitutes about 20% of the global ocean volume and contains an extraordinary biomass of invertebrates and fish, such as squid and lanternfishes. Scientists have found tantalising evidence that by weight, mesopelagic fishes could make up more than 90% of all fish in the sea. Mesopelagic fishes are small, quirky looking and live throughout the world ocean. Areas of particularly high biomass

- Rod Serling, The Twilight Zone: Complete Stories

include the north Atlantic, Arabian Sea and Mediterranean Sea, while the polar seas and south Atlantic generally appear to contain low mesopelagic biomass and diversity compared with other ocean basins (Figure 1).

Many mesopelagic fishes undertake a daily commute, migrating vertically at night to feed in shallow waters above 200 m in the safety of darkness and then retreating to the depths by day. This unseen mass movement is thought to be the largest daily migration on Earth. By eating, being eaten, breathing and defecating across ocean depths, they present a key mechanism for

ocean uptake and sequestration of carbon, thereby helping to slow the rate of global warming, and are an important driver for other biogeochemical cycles. They are also a crucial food source for predators, particularly ocean-going megafauna like tuna and dolphins. Given their vast abundance, wide distribution and vertical migration, the collective influence of mesopelagic fishes on the structure and function of ocean ecosystems is likely to be great, but details of their ecological role are still to be fully established.

1.2 THREATS TO MESOPELAGIC FISHES

The vast abundance of mesopelagic fishes is attracting growing interest from the fishing industry, particularly to plug the expected deficit in feed for farm animals and aquaculture as the human population grows. Some nations, like Norway and members of the EU, are funding substantial research and trial commercial fisheries. Others are worried about the consequences of largescale exploitation. The United States, for example, has proactively prohibited directed commercial fisheries for mesopelagic fishes in its Pacific waters for the time being due to concerns over potential adverse ecosystem consequences.

Much of the mesopelagic is at great risk today. Beyond the limits of national jurisdiction, there is a vast pool of water where no regulations exist to protect twilight zone fish. The high seas, as these international waters are colloquially known, constitute 61% of the world's ocean and 43% of the Earth's surface (Figure 1). They are owned by everyone and no-one, being collectively governed under the United Nations Law of the Sea. In recognition of growing human impact on high seas marine life, the UN is currently negotiating a new international agreement to improve

management and conservation, however mesopelagic fishes have been largely ignored in these negotiations to date. That omission needs urgent rectification.

1.3 THE STUDY

To inform negotiations at the UN to protect biodiversity in international waters, to better manage emerging fishing activities and to better assess the wisdom of exploitation, this report considers the global importance of mesopelagic fishes in ocean ecosystems. We examine their roles as food for higher ocean predators and in the cycling of carbon and nutrients, and assemble information on fisheries activity to determine current exploitation threats. Finally, we identify key uncertainties in our understanding that it is essential that we fill to ensure effective conservation not just of the mesopelagic zone, but of its broader connections with the marine environment globally. Although many animal groups inhabit mesopelagic depths, we focus on mesopelagic fishes given their large biomass, daily vertical migrations, and rapidly increasing commercial interest.

1.3.1 Mesopelagic fishes are important as food for surface living predators

We analysed the importance of mesopelagic fish in the diets of tung and sharks based on research published between 1996 and 2017. Mesopelagic fishes varied substantially in importance for different predator species, contributing the greatest proportion of prey, in terms of weight, for deeper diving (e.g. bigeye tuna, 26%) and deeper benthopelagic (e.g. longnose velvet dogfish, 83%) or pelagic-oceanic (e.g. bigeye thresher shark, 22%) species (Figure 2). There is circumstantial evidence for high importance of mesopelagic fish as food for large predators. For example, aggregations of yellowfin and bigeye tuna, overlap with, and appear to feed on, spawning aggregations

of the lanternfish *Diaphus danae* in the Coral Sea. A seasonal tuna fishery in the equatorial Atlantic Ocean has been linked to the presence of large schools of the mesopelagic fish, Vinciguerria nimbaria (Photichtyidae). And off the coast of Costa

1.3.2 The role of mesopelagic fishes in carbon cycling

We searched peer-reviewed and grey literature for records of commercial or exploratory fisheries and levels of vulnerability of mesopelagic fishes. While there is considerable and relatively long-standing interest in industrialscale exploitation of mesopelagic fish, we found few records of commercial and exploratory fisheries activity so far. Challenges faced in developing fisheries include patchy distribution of mesopelagic fish concentrations, trawl avoidance behaviour, difficulties in processing catches and high operating costs. We found very limited evidence of the likely vulnerability of mesopelagic fishes to exploitation, which represents a fundamental gap in our understanding and ability to sustainably manage future fisheries for them. The prevalence of overexploitation in existing and past fisheries signal the need for great caution in developing new fisheries in what is evidently a highly sensitive environment. Catches to date have been highly variable with larger catches often followed by rapid declines (Figure 3), underlining the need for a highly precautionary approach.

Rica, vast 'superpods' of dolphins up to ten thousand strong have been filmed feeding on lanternfish they have trapped at the surface. Determining the influence of marine life on environmental CO₂ levels has important consequences for understanding of global carbon cycling, particularly the uptake and storage of carbon from the atmosphere to the deep ocean. We identified three potential mechanisms by which mesopelagic fishes may contribute to carbon cycling (Box 1). Estimates of the contribution of mesopelagic fishes to organic carbon export from the surface to the deep sea vary between more than 10% of the total carbon export from surface to deeper waters, to greater than 40%. It has been estimated that mesopelagic fishes play such an important role in carbon sequestration in the deep sea, that without them, atmospheric CO₂ levels would be 50% greater and global temperatures several

Box 1: Mechanisms by which mesopelagic fishes contribute to carbon cycling

Mechanism 1: Mesopelagic fishes consume organic matter from surface waters which is then metabolised at c.500-700m deep, and faeces produced at this depth transfers carbon to deep water.

Mechanism 2: Mesopelagic fishes precipitate and excrete calcium carbonate within their intestine as a by-product of drinking segwater for osmoreaulation. Dense inorganic carbonate precipitates within faecal pellets may then facilitate sequestration of surface CO₂ to ocean depths by speeding up the sinking of organic carbon once excreted.

Mechanism 3: Mesopelagic fishes' gut carbonates produced at depth but excreted near the surface would rapidly dissolve and contribute to the net transfer carbonate alkalinity from the deep, to the surface ocean which may help counteract surface ocean acidification from rising atmospheric CO₂.

degrees centigrade higher.

1.3.3 Fisheries interest and exploitation potetial

1.4 CONCLUSION

Mesopelagic fishes have potentially enormous importance in the global ocean, as prey for other species, many of these predators themselves, targets for valuable fisheries, and for their role in sequestering carbon into the deep sea and mitigating climate change. But there is a threat on the horizon as companies and nations prospect for new fishing opportunities to fill rising global demand for fishmeal and oil. The mesopelagic of the open ocean is one of the last remaining frontiers for exploitation. So far, even where targeted, mesopelagic fishes have been protected to some degree by their ability to avoid trawling gear and the high operating costs of commercial fisheries. However, as innovation of new fishing methods is likely, these features are unlikely to protect them for long. Based on what we already know, large-scale commercial fishing of mesopelagic fishes could have catastrophic consequences for marine life and global climate. The ecological and environmental value of the twilight zone almost certainly far exceeds its extractive value.

In recognition of growing human impact on high seas marine life, the UN is currently negotiating a new international treaty

to protect biodiversity beyond national jurisdiction. The negotiations offer a crucial opportunity to extend protection to mesopelagic fish. Given the value of mesopelagic fish and the great planetary risks from unbridled exploitation, negotiators should ensure they can be properly protected through mechanisms including marine protected areas which extend from surface to seabed. As ever, there is much more science to be done to understand the roles mesopelagics play in nutrient and carbon cycling, and on their importance to ocean and planetary processes. Some of it is underway, and there are great opportunities for more research allied with the International Decade of Ocean Science for Sustainable Development which begins in 2021. We urge that there is a global moratorium on development of new mesopelagic fisheries while this research is undertaken.

Tweetable abstract

Deep living mesopelagic fishes are abundant, poorly known, potentially critical food for large predators, and key to mitigating climate change. It is vital we protect them from fishing until we better understand these roles. They are likely worth far more alive than dead.

2. THE MESOPELAGIC REALM

The open ocean is the largest ecosystem on Earth but also one of the least studied, especially in mid-waters. Here, between depths of 200 to 1,000 m is the 'mesopelagic' or 'twilight' zone, where virtually no light penetrates, and below which none does (Figure 1). As the mesopelagic zone lacks sufficient light to support photosynthesis [5], many of its inhabitants rely on the passive transport of organic material from surface to deeper waters, which is called "marine snow", and its subsequent remixing [5, 38]. In addition, active transfer of nutrients occurs through the process of vertical feeding migrations.

By volume, about 20% of the sea is mesopelagic [2] and this volume contains a huge biomass of fish and invertebrates [3], many of which make daily vertical migrations from deeper to shallower depths [4-6]. Scientists estimate the mesopelagic may contain up to 10 billion tons of fish, or about 90% of all the fish in the sea [3, 7]. With the worldwide fish catch in decline [9], and continued demand for fish meal and oil for aquaculture and farming [10] [11-13], there is growing interest in the development of commercial mesopelagic fishing [4, 8] (Box 2). However, before any exploitation occurs, it is critical to better understand the biology and ecology of marine life of this zone, so as not to inflict the irreversible damage from overfishing and destructive fishing that has affected other parts of the sea.

Life in the mesopelagic zone was originally identified from early echo sound traces as a 'deep scattering layer' that was sometimes so dense it was mistaken for the seabed [2]. This scattering layer phenomenon has been noted worldwide (Figure 2) [2, 14] and is particularly prevalent in the north Atlantic, Arabian Sea and Mediterranean Sea. It was less strong in polar seas and the South Atlantic where we now know levels of life and biodiversity in the mesopelagic are lower than typical [2, 14]. The density of mesopelagic fish in deep scattering layers is influenced by surface levels of phytoplankton production, temperature, and wind stress [2] although how these influences are mediated is not currently clear. Another finding is that abundance of mesopelagic fish increases in areas with complex seabed topography and oceanography [6, 14].

To date, mesopelagic fish have received little commercial exploitation, although that may change rapidly (Box 2). This means that UN negotiations on Biodiversity Protection Beyond National Jurisdiction are a timely and important opportunity to introduce safeguards on fisheries that may develop in future [15].



Figure 1: Depth zones of the world ocean (Wikimedia commons).



Box 2: Examples of recent initiatives to explore the potential for mesopelagic fisheries and the markets they would create.

MEESO, (Ecologically and Economically Sustainable Mesopelagic Fisheries, funded by EU Horizon 2020, 2019-2023, €6,396,633.75). This international collaboration between researchers from 10 EU member states is coordinated by the Institute of Marine Research Norway, to determine the development potential of sustainable mesopelagic fishing.

SUMMER, (Sustainable management of mesopelagic resources, funded by EU Horizon 2020, 2019-2023, €6,481,308.75). An international collaboration between researchers from EU member states, coordinated by Fundacion Azti, which for the mesopelagic aims to: i) estimate fish biomass, ii) quantify ecosystem services and iii) assess how fishing might affect ecosystem services. SUMMER will also consider the potential to incorporate mesopelagic fish into meal production, nutraceuticals (e.g. dietary or food supplements) and pharmaceuticals.

MESOPP, (Mesopelagic Southern Ocean Prey and Predators, funded by EU Horizon 2020, 2016-2019, €1,061,690). A collaborative network between European and Australian research teams interested in the Southern Ocean and Antarctica, to investigate how climate change will affect exploitation there.

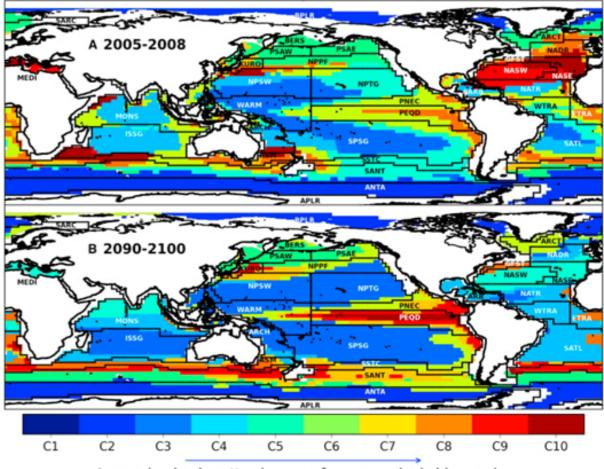
PANDORA, (PAradigm for New Dynamic Ocean Resource Assessments and Exploitation, funded by EU Horizon 2020, 2018-2022, €5,598,388.75). A 25-partner consortium of researchers which aims to create long-term benefits for European fisheries through provision of better methods for stock assessment of mesopelagic fisheries.

Norwegian Mesopelagic Initiative, 2017. An international consortium of researchers aiming to develop sustainable mesopelagic fishing via improved gear and new technology, and to accredit mesopelagic catches from with sustainability labels.

Most species of mesopelagic fish undertake daily vertical migrations whereby they typically congregate in large numbers at around 500 m deep with less dense concentrations sometimes also present at about 800 m [2, 4]. At night these groupings disperse when fish move upward to feed in shallower waters, thereafter reaggregating at depth after sunrise [4, 16]. Of the species which don't vertically migrate, most typically remain at 700 m or deeper [6, 16, 18]. Although brief in its duration and short in distance, the vertical movement of mesopelagic fish is remarkable for its vast geographic extent and the enormous

number of species and individuals involved [17]. Collectively, it represents the greatest migration on Earth.

Within the mesopelagic as a whole, species' depth distributions and daily migration patterns show substantial geographic variation [18]. The exact mechanisms driving differences are unclear, but levels of oxygen, light, turbidity, and sea surface temperature all likely contribute [18]. Mesopelagic fish behaviour also changes at different times in species' life cycles. Initially larvae tend to occupy warmer, surface waters before moving deeper after some development;



there they subsequently remain, grow and begin to undertake vertical migrations [19, 20]. However much remains unknown about the periodicity of mesopelagic migrations, what proportion of a population moves, and how these factors vary geographically.

Mesopelagic fish groups include the characteristic and dominant lanternfish (Myctophidae), plus bristlemouths (Gonostomatidae), barbeled dragonfish (Stomiidae), hatchetfish (Sternoptychidae), lightfish (Phosichthyidae), barracudina (Paralepididae) and snake mackerels (Gempylidae), amongst others (Figure

Increasing backscatter (a proxy for mesopelagic biomass)

3) [19]. Conditions for these fish include near darkness, cold water, low oxygen, high pressure and episodic and/or remote food supply [5]. To help cope with the dark, many species have large, highly light sensitive eyes, binocular vision and use bioluminescence to find food, mates or to confuse predators [21]. Mesopelagic fish are typically small (<10 cm), dark, thin, have short lifespans (<5 years), display early sexual maturity, and have low fecundity [16, 19]. However, a lot of basic biology about most species remains unknown.

Figure 2: Present day distribution of mesopelagic biomass throughout the world ocean (reproduced from Proud et al. 2017).



Figure 3: Examples of mesopelagic fish (source: Günther, 1887 Report of the scientific results of the voyage of H.M.S. Challenger during the years 1873-6).

Top row left, Elongated bristlemouth (Gonostoma elongatum), top row right, Ridgehead (Poromitra megalops); second row left, two forms of Diaphanous hatchet fish (Sternoptyx diaphana), second row right, Spiny hatchetfish (Polyipnus spinosus); third row, Silver lightfish (Phosichthys argenteus); fourth row left, Hammerjaw (Omosudis lowii), fourth row right Black lantern fish (Nannobrachium nigrum); fifth row left, Blue lanternfish (Diaphus coeruleus), fifth row right, Mediterranean slimehead (Hoplostethus mediterraneus); bottom row, Balbo sabretooth (Evermannella balbo)

3. FOOD WEB LINKS BETWEEN SURFACE OCEAN PREDATORS AND MESOPELAGIC FISH

As major consumers of zooplankton, taken at depth, mesopelagic fish transfer energy up the food chain, and relocate nutrients from deeper waters [5]. In turn they are eaten by open ocean predators such as billfish, tuna, sharks, rays, and whales which dive deep to feed on them [e.g. 24, 25, 26]. Although comprehensive dietary analyses are not available for most open ocean apex predators [22, 23], data for sharks [e.g. 27], tuna [22], billfish [e.g. 28], and marine mammals [e.g. 29] suggests the relative contribution of mesopelagic fish in their diets varies by location, season, and opportunity. For example, yellowfin tuna in the eastern Pacific have been shown to shift from feeding on bigger, shallow water prey, to smaller, mesopelagic species following declines in shallow water prey from over-exploitation and environmental change [23]. By contrast in the North Pacific, decadal reductions in abundance of sharks, tuna and marlin have occurred alongside increased abundance of mesopelagic lancetfish (Alepisaurus ferox) and snake mackerel (Gempylus serpens) which are important prey for them [30]. Modelling studies predict that a reduction of mesopelagic fish biomass could cause population declines of small pelagic tuna, sharks, marine mammals and some deep-sea fish [31 32].

3.1 THE DIETARY IMPORTANCE OF MESOPELAGIC FISH FOR TUNA AND SHARKS

Our results suggest that mesopelagic fishes vary substantially in their importance as food for different species of sharks and tuna. For deep diving predators such as bigeye tuna, longnose velvet dogfish, and bigeye thresher shark, they were the most important prey in terms of weight, To assess the relative contribution contributing 26%, 83% and 22% respectively of mesopelagic fish in the diets of (Figure 4). This concurs with results from opportunistic, generalist, high trophic level a recent meta-analysis of the diets of tuna and sharks, we conducted a scientific yellowfin, bigeye and albacore tuna which literature search of articles published found that bigeye tuna consume large between 1996 and 2017 which reported the quantities of mesopelagic prey [22]. That stomach contents of adult and juvenile wildstudy also noted regional differences in caught animals (i.e. not: larval stages, caged, dietary diversity of these three species, artificially fed or fattened, or fish caught with greater prey diversity consumed in low underneath Fish Aggregating Devices) as productivity offshore regions where feeding percent weight (%W) or mean percent weight opportunities are fewer [22]. For sharks, we (%MW) (Box 3). We then calculated weighted couldn't find any other meta-analysis to means for each prey group to account compare with our own. for the number of stomachs a study had examined.

When interpreting studies of stomach content analyses, it must be remembered that numerous factors affect the reliability of findings and that very large sample sizes are required to draw strong conclusions [34]. Certainly, reliance of ocean predators on mesopelagic fish is variable across time, place, and species life stages. For example, in the Coral Sea, aggregations of yellowfin and bigeye tuna overlap with, and appear to feed on, spawning aggregations of the lanternfish Diaphus danae [35]. Similarly in the equatorial Atlantic, a seasonal tuna fishery has been linked to the presence of large schools of the mesopelagic fish, Vinciguerria nimbaria (Photichtyidae) [36]. As a general conclusion it is safe to say that better understanding of the links between mesopelagic fish and their higher trophic level predators is required prior to any expansion of mesopelagic fishing, consistent with the precautionary approach.

Box 3: Analyses of stomach content studies to estimate mesopelagic fish consumption by large open ocean tuna and sharks.

Percentage weight (%W) of each prey taxon is calculated by dividing the total weight of a given taxon by the total weight of prey in all stomachs pooled, i.e. the percentage the prey item contributes to total prey weight in all stomachs sampled:

$$\%W = \frac{\sum(prey_i)}{\sum(prey_{i-j})} x100$$

Average percent weight (%MW) is determined by calculating the %W of all prey taxa for each individual stomach by dividing the volume of each prey taxon by the total volume of prey in that stomach, and calculating the mean:

$$\% MW = \frac{\left(\frac{prey_a fish_i}{\Sigma prey_i}\right) + \left(\frac{prey_b fish_j}{\Sigma prey_j}\right)}{N_{fish}} x100$$

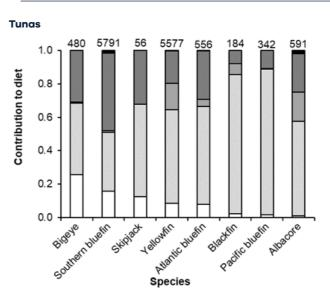
Percentage Weight (%W) has drawbacks as a measure of prey importance: it suffers from pseudoreplication because prey items in individual stomachs are not independent; it emphasises the relative contribution of larger prey that are more slowly digested and easier to identify, and it only provides a single measure with no confidence internals [1]. However, it was the most commonly used dietary measure in identified studies for most species.

Weighted means give greater emphasis to studies with larger sample sizes and were calculated by multiplying the %W or %MW of each prey group with the number of stomachs sampled, divided by the total number of that species stomachs sampled across all studies.

Weighted mean =
$$\frac{\% W \text{ or } \% MW x N_{fish}^{l}}{\sum N_{fish}^{i,j...n}}$$

4. THE ROLE OF MESOPELAGIC FISH IN OCEAN CARBON CYCLING

The ocean is a major carbon sink, As organic matter is transferred through sequestering atmospheric carbon which the water column it is consumed by open becomes stored in bottom sediments. water organisms ranging from microbes Biologically driven processes such as to fish, and then respired, used for growth surface water productivity, and the and reproduction, egested or moved transport of organic and inorganic carbon through food webs via predation [5, 38]. By particles to depth with subsequent burial consuming organic matter from surface or breakdown, work with physical processes waters then metabolising it at c.500-700m such as ocean circulation and gravity-driven deep, faeces produced by mesopelagic sinking to allow the ocean to sequester fish transfers carbon to deep water [39]. greater quantities of carbon than it could The estimated extent of this contribution without life. Phytoplankton are responsible differs geographically. For example, figures for a large part of this 'biological pump', for carbon that mesopelagic fish transport fixing around 50 billion tonnes of carbon to depth are: 15-17% in the Northeast dioxide into organic material each year via Pacific [40], in excess of 40% for the North photosynthesis [37]. This organic material Pacific Subtropical Gyre, less than 10% in is then either consumed by organisms from the California Current [40], 28-55% in the higher trophic levels, respired, or is broken western equatorial North Pacific [41], 8% on down by decomposers and recycled into the Mid-Atlantic Ridge [42], and 12-32% in the further primary production, or sinks to Canary Islands [43]. Despite such variations, become buried in deep-sea sediments. mesopelagic fish are clearly important to the



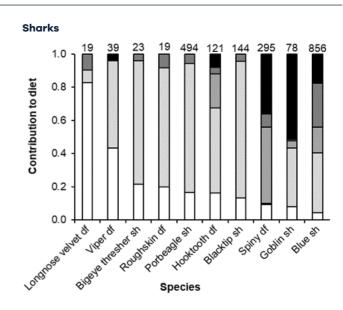


Figure 4: Average proportional contribution of mesopelagic fish (white), other fish (light grey), crustaceans (mid-grey), cephalopods (dark grey), and other organisms (black) to the diet of (a) tuna and (b) sharks (where the relative contribution of mesopelagic fish is ≥4%), ranked according to size of contribution from mesopelagic fish. Number of sampled stomachs included in analysis shown above each bar. Data cover the period 1996-2017 and represent the weighted mean from all included studies that reported %W. Abbreviations in (b): df = dogfish, sh = shark.

15 BLUE MARINE FOUNDATION

organic and inorganic carbon cycles and a strong influence on zooplankton-mediated carbon export through predation.

Mesopelagic teleost fish also provide a second significant influence on ocean chemistry and biogeochemical cycles. They are able use internally generated bicarbonate to precipitate a calcium carbonate mineral from calcium ions present in ingested seawater and digested food within their intestine, and excrete this mineral within their faeces [44]. However, unlike most marine teleosts, the daily vertical migration of mesopelagics may provide a unique ecosystem service in the form an 'upward alkalinity pump'. Their gut carbonates are likely to be primarily produced when mesopelagic teleost fish carry out digestion in deeper water. The net effect of this calcification reaction in the intestine can be summarised as:

 $Ca^{2+} + 2HCO_3^{-} \bigoplus CaCO_3 + CO_2 + H_2O$

However, it is likely these gut carbonate minerals are predominantly excreted near the surface due to a) the reduced ambient hydrostatic pressure there and b) an increased likelihood of the faeces being "pushed out" once they begin feeding activity near the surface. Because the excreted fish gut carbonates dissolve quickly in these shallow waters (Woosley et al., 2012), reversing the calcification reaction: $CaCO_3 + CO_2 + H_2O \Leftrightarrow 2HCO_3^- + Ca^{2+}$

this would result in the net transfer of dissolved alkalinity (bicarbonate) to the surface ocean, whilst the CO₂ generated by gut calcification would be excreted via the gills in the deeper ocean.

This 'upward alkalinity pump' would be environmentally highly beneficial because it helps counteract surface ocean acidification from rising atmospheric CO₂ [45]. However, conversely, animals in the mesopelagic may also fragment larger organic particles into smaller, slower-sinking ones [5, 46], thereby promoting release of CO₂. The balance of these processes and their influence on environmental CO₂ levels has important consequences for global carbon cycling but is currently difficult to quantify without more specific details of production and dissolution rates, and where these occur. As such it is a vital and increasingly active field of study [e.g. 47].

Finally, vertically migrating mesopelagic fish (and invertebrates) also contribute to a previously overlooked source of ammonium, excreted through their gills, and removal of fixed nitrogen in the deep ocean [48]. As ammonium is the most bioavailable form of nitrogen for anaerobic ammonium oxidation (termed "anammox"), mesopelagic animals play an important role in oxygen minimum zone biogeochemistry and nitrogen cycling in general.

5. FISHERIES POTENTIAL AND EXPLOITATION

Mesopelagic fish currently constitute unquantified bycatch in some trawl fisheries, particularly those for deepsea shrimp [49-51]. However despite

considerable and relatively long-standing interest in development of industrial-scale mesopelagic fisheries [Box 2, 8], very few commercial ones exist to date (Figure 5).

Ė

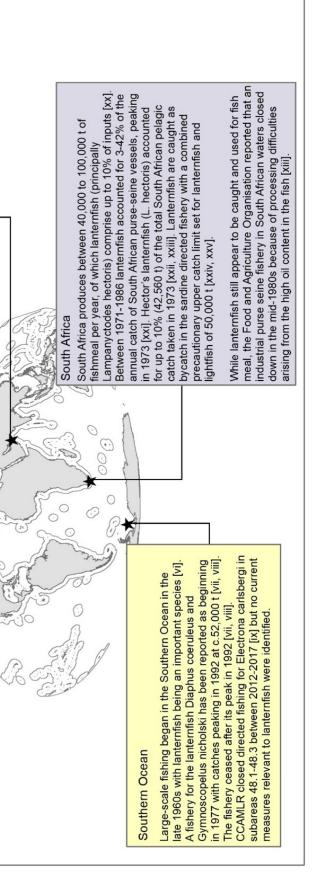
de pe

via of via

of

Atlantic

North



Sor nfish (Myctophidae) and identified are indicated by Roman numerals for lanter activity terest. Re existing nce of **Figure 5:** Evider fish communitie

The desire to target abundant Lanternfish has attracted particular interest [19], but these, like all mesopelagic fish groups, contain high content of fatty esters which cause diarrhoea, and a skin rash called seborrhoea which is potentially fatal (19, 52). As such mesopelagic fish are generally used to produce fish meal and oil rather than for direct human consumption [19, 53, 54, 55].

While not traditionally considered a mesopelagic species, blue whiting (Micromesistius poutassou) undertake vertical migrations between meso- and epipelagic realms [56] and have supported a large commercial fishery in the Northeast Atlantic since the 1980s [57]. However, abrupt changes in recruitment levels, likely driven by cyclical variations in oceanographic conditions, combined with high catches, have led to a boom-bust dynamic for the fishery [56, 58]. This example acts as a warning of potential problems from future mesopelagic fisheries, with ecological impacts arising when stocks are driven to low levels [56].

To date, evidence about vulnerability of mesopelagic fish to exploitation is mainly that catches have been highly variable with large initial catches rapidly followed by declines (Figure 5). Commercial fisheries have largely been inviable to date due to high operating costs, low catch rates

due to patchy distribution of high fish concentrations, and animals able to modify their behaviour to avoid fishing gear [7, 59-62]. However with rising demand for fish and better capture methods being developed [62], it is inevitable that new mesopelagic fisheries will develop, with one currently under consideration in the Bay of Biscay for Mueller's bristle-mouth, Maurolicus muelleri [62], and Pakistan and Norway having also explored possibilities. By contrast the United States currently prohibits development of commercial mesopelagic fisheries in its Pacific waters due to concerns over potential adverse ecosystem consequences of fishing. This precautionary approach is very sensible given limited knowledge about the biology, ecology, and ecosystem roles of mesopelagic fish, and is one we advocate is taken up globally in the coming decade.

Finally, there is the question of equity to consider. Given that many concentrations of mesopelagic fish occur in international waters beyond national jurisdiction [2], the economic benefits of fishing them will likely accrue to just a few nations and large-scale corporations rather than supporting local livelihoods or contributing to worldwide food security [63]. Hence before any large-scale exploitation of mesopelagic fish begins, the likely social and economic impacts of creating them need careful prior investigation.

6. CONSERVATION IMPLICATIONS AND FUTURE PERSPECTIVES

By virtue of their extraordinary abundance, wide distribution and vertical migrations, mesopelagic fish and associated species are likely of great significance to the structure and function of ocean ecosystems. There are still many uncertainties to resolve about the quantity, composition and distribution of mesopelagic life in the sea, and global change is likely altering these characteristics fast. Warming seas, increased stratification, expansion of oxygen minimum zones, and changes in surface wind intensity and primary production under climate change are predicted to concentrate mesopelagic fish distribution into smaller areas (e.g. frontal regions) and shallower depths [2]. Shallowing depth profiles may reduce the capacity of mesopelagic fish to transport carbon to deeper waters, although in polar waters sea-ice reduction and increased primary production may counteract the issue there. Overall, it is hard to predict the likely effects of climate change on mesopelagic fish due to the complex additive, antagonistic, and synergistic effects involved.

With the prospect of emerging mesopelagic exploitation, close regulatory oversight taking a highly precautionary approach is urgently required for both national and As we have discussed, more scientific international waters. In recognition of the research is vital to better understand the growing human impact on high seas marine roles that mesopelagic fish play in nutrient life, the UN is currently negotiating a new and carbon cycling, and for their importance agreement to improve the management and to ocean and planetary processes as a conservation of international waters. These whole. According to one estimate, without negotiations offer a once-in-a-generation the carbon sequestration role played opportunity to empower nations to fulfil their by mesopelagic fishes, atmospheric duties to protect nature beyond national concentrations of CO₂ could be 50% jurisdiction under the Convention on the Law greater, producing several degrees of global of the Sea. To be effective, the new treaty will warming above pre-industrial conditions need to align agendas for conserving global [82]. Opportunities for research could be biodiversity with those for climate change allied with the International Decade of mitigation, and sustainable development. Ocean Science for Sustainable Development Given the value of mesopelagic fish and the which begins in 2021. Greater scientific great planetary risk from their unbridled clarity needs to be acquired rapidly given exploitation, the treaty will need to include fast-expanding global aquaculture with its a mechanism for marine protected area huge demands for fishmeal and oil [10] and creation with allows protection from the because fishing companies are investigating surface to the seabed [83,84]. new capture methods for a resource that could replace the dwindling supplies from other fish stocks.

Throughout history, people have exploited first then asked questions later. In the ocean, we have sequentially overfished first coastal, then high seas, then deep sea waters [64]. The mesopelagic of the open ocean represents one of the last remaining frontiers for exploitation. We know enough already to appreciate how deeply unwise over-fishing

the mesopelagic would be given the absolute necessity to protect the Earth's natural carbon stores and promote drawdown of carbon dioxide from the atmosphere. Given their role in carbon capture, mesopelagic fish are likely more valuable alive than dead due for their contribution to slowing the rate of climate change. Furthermore, exploiting mesopelagic fish may undermine existing commercial fisheries for higher trophic level species such as tuna and swordfish, as well as conservation efforts for marine mammals.

ACKNOWLEDGEMENTS



7. REFERENCES

 [1] Chipps, S.R. and J.E. Garvey, Assessment of Diets and Feeding Patterns, in Analysis and interpretation of freshwater fisheries data. 2007, American Fisheries Society: Bethesda, Maryland. p. 473-514.

[2] Proud, R., M.J. Cox, and A.S. Brierley, Biogeography of the Global Ocean's Mesopelagic Zone. Current Biology, 2017. 27:113-119 DOI: 10.1016/j.cub.2016.11.003.

[3] Irigoien, X., et al., Large mesopelagic fishes biomass and trophic efficiency in the open ocean. Nature Communications, 2014. 5:3271 DOI: 10.1038/ncomms4271.

[4] St John, M.A., et al., A dark hole in our understanding of marine ecosystems and their services: Perspectives from the mesopelagic community. Frontiers in Marine Science, 2016. 3:31 DOI: 10.3389/ fmars.2016.00031.

[5] Robinson, C., et al., Mesopelagic zone ecology and biogeochemistry – a synthesis. Deep-Sea Research Part II: Topical Studies in Oceanography, 2010. 57:1504-1518 DOI: 10.1016/j.dsr2.2010.02.018.

[6] Olivar, M.P., et al., Mesopelagic fishes across the tropical and equatorial Atlantic: Biogeographical and vertical patterns. Progress in Oceanography, 2017. 151:116-137 DOI: 10.1016/j.pocean.2016.12.001.

[7] Kaartvedt, S., A. Staby, and D.L. Aksnes, Efficient trawl avoidance by mesopelagic fishes causes large underestimation of their biomass. Marine Ecology Progress Series, 2012. 456:1-6 DOI: 10.3354/ meps09785.

[8] The Economist. The Mesopelagic: Cinderella of the Oceans. 2017. Available from: https://www. economist.com/news/science-and-technology/21720618-one-least-understood-parts-sea-also-onemost-important. [accessed 25 January 2019]

[9] Pauly, D. and D. Zeller, Catch reconstructions reveal that global marine fisheries catches are higher than reported and declining. Nature Communications, 2016. 7:10244 DOI: 10.1038/ncomms10244.

[10] Tacon, A.G.J. and M. Metian, Feed Matters: Satisfying the Feed Demand of Aquaculture. Reviews in Fisheries Science & Aquaculture, 2015. 23:1-10 DOI: 10.1080/23308249.2014.987209.

[11] Norwegian Government. New Growth, Proud History The Norwegian Government's Ocean Strategy. 2017. Available from: https://www.regjeringen.no/contentassets/00f5d674cb684873844bf3c0b19e0511/ the-norwegian-governments-ocean-strategy---new-growth-proud-history.pdf. [accessed 25 January 2019]

[12] European Commission. Commission Staff Working Document: Report on the Blue Growth Strategy Towards more sustainable growth and jobs in the blue economy. 2017. Available from: https:// ec.europa.eu/maritimeaffairs/sites/maritimeaffairs/files/swd-2017-128_en.pdf. [accessed 25 January 2]

[13] Stupachenko, I. Russia fisheries chief calls for doubling of global seafood haul. 2017. Available from: www.seafoodsource.com/news/supply-trade/russia-fisheries-chief-calls-for-doubling-of-

global-seafood-haul. [accessed 25 January 2019]

[14] Sutton, T.T., et al., A global biogeographic classification of the mesopelagic zone. Deep-Sea Research Part I: Oceanographic Research Papers, 2017. 126:85-102 DOI: 10.1016/j.dsr.2017.05.006.

[15] Wright, G., J. Rochette, K. Gjerde, and I. Seeger. The long and winding road: negotiating a treaty for the conservation and sustainable use of marine biodiversity in areas beyond national jurisdiction.
2018. Available from: https://www.iddri.org/en/publications-and-events/study/long-and-winding-roadnegotiating-high-seas-treaty. [accessed 13 August 2019]

[16] Kenaley, C.P., Diel vertical migration of the loosejaw dragonfishes (Stomiiformes: Stomiidae: Malacosteinae): a new analysis for rare pelagic taxa. Journal of Fish Biology, 2008. 73:888-901 DOI: 10.1111/j.1095-8649.2008.01983.x.

[17] Bianchi, D. and K.A.S. Mislan, Global patterns of diel vertical migration times and velocities from acoustic data. Limnology and Oceanography, 2015. 61:353-364 DOI: 10.1002/lno.10219.

[18] Klevjer, T.A., X. Irigoien, A. Røstad, E. Fraile-Nuez, V.M. Benítez-Barrios, and S. Kaartvedt, Large scale patterns in vertical distribution and behaviour of mesopelagic scattering layers. Scientific Reports, 2016. 6:19873 DOI: 10.1038/srep19873.

[19] Catul, V., M. Gauns, and P.K. Karuppasamy, A review on mesopelagic fishes belonging to family Myctophidae. Reviews in Fish Biology and Fisheries, 2011. 21:339-354 DOI: 10.1007/s11160-010-9176-4.

[20] Moteki, M., K. Fujii, K. Amakasu, K. Shimada, A. Tanimura, and T. Odate, Distributions of larval and juvenile/adult stages of the Antarctic myctophid fish, Electrona antarctica, off Wilkes Land in East Antarctica. Polar Science, 2017. 12:99-108 DOI: 10.1016/j.polar.2017.02.004.

[21] du Busserolles, F. and N.J. Marshall, Seeing in the deep-sea: visual adaptations in lanternfishes. Philosophical Transactions of the Royal Society B, 2017. 372 DOI: 10.1098/rstb.2016.0070.

[22] Duffy, L.M., et al., Global trophic ecology of yellowfin, bigeye, and albacore tunas: Understanding predation on micronekton communities at ocean-basin scales. Deep-Sea Research Part II: Topical Studies in Oceanography, 2017. 140:55-73 DOI: 10.1016/j.dsr2.2017.03.003.

[23] Olson, R.J., L.M. Duffy, P.M. Kuhnert, F. Galván-Magaña, N. Bocanegra-Castillo, and V. Alatorre-Ramírez, Decadal diet shift in yellowfin tuna Thunnus albacares suggests broad-scale food web changes in the eastern tropical Pacific Ocean8. Marine Ecology Progress Series, 2014. 497:157-178 DOI: 10.3354/meps10609.

[24] Abascal, F.J., J. Mejuto, M. Quintans, B. Garcia-Cortes, and A. Ramos-Cartelle, Tracking of the broadbill swordfish, Xiphias gladius, in the central and eastern North Atlantic. Fisheries Research, 2015. 162:20-28 DOI: 10.1016/j.fishres.2014.09.011.

[25] Howey, L.A., et al., Into the deep: the functionality of mesopelagic excursions by an oceanic apex predator. Ecology and Evolution, 2016. 6:5290-5304 DOI: 10.1002/ece3.2260.

[26] Thorrold, S.R., P. Afonso, J. Fontes, C.D. Braun, R.S. Santos, G.B. Skomal, and M.L. Berumen, Extreme

diving behaviour in devil rays links surface waters and the deep ocean. Nature Communications, 2014. 5:4274 DOI: 10.1038/ncomms5274.

[27] Kubodera, T., H. Watanabe, and T. Ichii, Feeding habits of the blue shark, Prionace glauca, and salmon shark, Lamna ditropis, in the transition region of the Western North Pacific. Reviews in Fish Biology and Fisheries, 2007. 17 DOI: 10.1007/s11160-006-9020-z.

[28] Varghese, S.P., V.S. Somvanshi, and R.S. Dalvi, Diet composition, feeding niche partitioning and trophic organisation of large pelagic predatory fishes in the eastern Arabian Sea Hydrobiologia, 2014. 736:99-114 DOI: 10.1007/s10750-014-1895-4.

[29] Lushner, A.L., G. Hernandez-Milian, J. O'Brien, S. Berrow, I. O'Connor, and R. Officer, Microplastic and macroplastic ingestion by a deep diving, oceanic cetacean: The True's beaked whale Mesoplodon mirus. Environmental Pollution, 2015. 199:185-191 DOI: 10.1016/j.envpol.2015.01.023.

[30] Polovina, J.J. and P.A. Woodworth-Jefcoats, Fishery-Induced Changes in the Subtropical Pacific Pelagic Ecosystem Size Structure: Observations and Theory. PLoS ONE, 2013. 8:e62341 DOI: 10.1371/ journal.pone.0062341.

[31] Smith, A.D.M., et al., Impacts of Fishing Low–Trophic Level Species on Marine Ecosystems. Science, 2011. 333:1147-1150 DOI: 10.1126/science.1209395.

[32] Johnson, P.M., Trade-offs between biodiversity conservation and maintaining fisheries yield from Australian marine environments; approaches using the Atlantis ecosystem modelling framework. 2011, University of Tasmania, Hobart.

[33] Shea, E.K. and M. Vecchione, Ontogenic changes in diel vertical migration patterns compared with known allometric changes in three mesopelagic squid species suggest an expanded definition of a paralarva. ICES Journal of Marine Science, 2010. 67:1436-1443 DOI: 10.1093/icesjms/fsq104.

[34] Baker, R., A. Buckland, and M. Sheaves, Fish gut content analysis: robust measures of diet composition. Fish and Fisheries, 2014. 15:170-177 DOI: 10.1111/faf.12026.

[35] Flynn, A.J. and J.R. Paxton, Spawning aggregation of the lanternfish Diaphus danae (family Myctophidae) in the north-western Coral Sea and associations with tuna aggregations. Marine and Freshwater Research, 2012. 63:1255-1271 DOI: 10.1071/MF12185.

[36] Marchal, E. and A. Lebourges, Acoustic evidence for unusual diel behaviour of a mesopelagic fish (Vinciguerria nimbaria) exploited by tuna. ICES Journal of Marine Science, 1996. 53:443-447 DOI: 10.1006/jmsc.1996.0062.

[37] Behrenfield, M.J., et al., Climate-driven trends in contemporary ocean productivity. Nature, 2006.444:752-755 DOI: 10.1038/nature05317.

[38] Giering, S.L.C., et al., Reconciliation of the carbon budget in the ocean's twilight zone. Nature, 2014. 507:480-483 DOI: 10.1038/nature13123.

[39] Marsay, C.M., R.J. Sanders, S.A. Henson, K. Pabortsava, E.P. Achterberg, and R.S. Lampitt,

Attenuation of sinking particulate organic carbon flux through the mesopelagic ocean. PNAS, 2015. 112:1089-1094 DOI: 10.1073/pnas.1415311112.

[40] Davison, P.C., D.M. Checkley, J.A. Koslow, and J. Barlow, Carbon export mediated by mesopelagic fishes in the northeast Pacific Ocean. Progress in Oceanography, 2013. 116:14-30 DOI: 10.1016/j. pocean.2013.05.013.

[41] Hidaki, K., K. Kawaguchi, M. Murakami, and M. Takahashi, Downward transport of organic carbon by diel migratory micronekton in the western equatorial Pacific: its quantitative and qualitative importance. Deep-Sea Research Part I: Oceanographic Research Papers, 2001. 48:1923-1939 DOI: 10.1016/S0967-0637(01)00003-6.

[42] Hudson, J.M., D.K. Steinberg, T.T. Sutton, J.E. Graves, and R.J. Latour, Myctophid feeding
 ecology and carbon transport along the northern Mid-Atlantic Ridge. Deep-Sea Research Part I:
 Oceanographic Research Papers, 2014. 93:104-116 DOI: 10.1016/j.dsr.2014.07.002.

[43] Ariza, A., J.C. Garijo, J.M. Landeira, F. Bordes, and S. Hernández-León, Migrant biomass and respiratory carbon flux by zooplankton and micronekton in the subtropical northeast Atlantic Ocean (Canary Islands). Progress in Oceanography, 2015. 134:330-342 DOI: 10.1016/j.pocean.2015.03.003.

[44] Wilson, R.W., F.J. Millero, J.R. Taylor, P.J. Walsh, V. Christensen, S. Jennings, and M. Grosell, Contribution of fish to the marine inorganic carbon cycle. Science, 2009. 323:359-362 DOI: 10.1126/ science.1157972.

[45] Roberts, C.M., et al., Marine reserves can mitigate and promote adaptation to climate change. PNAS, 2017. 114:6167-6175 DOI: 10.1073/pnas.1701262114.

[46] Mayor, D.J., R. Sanders, S.L.C. Giering, and C. Anderson, Microbial gardening in the ocean's twilight zone: Detritivorous metazoans benefit from fragmenting, rather than ingesting, sinking detritus. BioEssays, 2014. 36:1132-1137 DOI: 10.1002/bies.201400100.

[47] Sanders, R.J., et al., Controls over Ocean Mesopelagic Interior Carbon Storage (COMICS): Fieldwork, Synthesis, and Modeling Efforts. Frontiers in Marine Science, 2017. 3:136 DOI: 10.3389/ fmars.2016.00136.

[48] Bianchi, D., A.R. Babbin, and E.D. Galbraith, Enhancement of anammox by the excretion of diel vertical migrators. PNAS, 2014. 111:15653-15658 DOI: 10.1073/pnas.1410790111.

[49] Gorelli, G., M. Blanco, F. Sardà, M. Carretón, and J.B. Company Spatio-temporal variability of discards in the fishery of the deep-sea red shrimp Aristeus antennatus in the northwestern Mediterranean Sea: implications for management. Scientia Marina, 2016. 80 DOI: 10.3989/ scimar.04237.24A.

[50] Pillai, N.G.K., K.K. Bineesh, M. Sebastine, and K.V. Akhilesh, Lanternfishes (Myctophids): by-catch of deepsea shrimp trawlers operated off Kollam, south-west coast of India. Marine Fisheries Information Service T&E Ser., 2009. 202:1-4.

[51] Aschan, M., H. Powles, C. Bannister, A. Hough, and P. Knapman. Public Certification Report for

Canadian Northern Prawn Trawl Fishery Shrimp Fishing Areas 5, 6, 7/V4. 2008. [accessed

[52] Sebastine, M., K. Chakraborty, K.K. Bineesh, N.G.K. Pillai, E.M. Abdusamad, and K.K. Vijayan, Proximate composition and fatty acid profile of the myctophid Diaphus watasei Jordan & Starks, 1904 from the Arabian Sea. Indian Journal of Fisheries, 2011. 58:103-107.

[53] Mahato, P.K., L. Baby, T.V. Sankar, R. Anandan, P.K. Vijayan, G. Ninan, and A.A. Zynudheen, Myctophids: An Alternate Protein Source from the Deep Sea, in Proceedings of the National Seminar on Conservation and Sustainability of Coastal Living Resources of India. 2009: Cochin.

[54] Koizumi, K., S. Hiratsuka, and H. Saito, Lipid and Fatty Acids of Three Edible Myctophids, Diaphus watasei, Diaphus suborbitalis, and Benthosema pterotum: High Levels of Icosapentaenoic and Docosahexaenoic Acids. Journal of Oleo Science, 2014. 63:461-470 DOI: 10.5650/jos.ess13224.

[55] de Koning, A.J., Properties of South African fish meal: a review. South African Journal of Science, 2005. 101:21-25.

[56] Trenkel, V.M., et al., Comparative ecology of widely distributed pelagic fish species in the North Atlantic: Implications for modelling climate and fisheries impacts. Progress in Oceanography, 2014. 129:219–243 DOI: 10.1016/j.pocean.2014.04.030.

[57] Payne, M.R., et al., The rise and fall of the NE Atlantic blue whiting (Micromesistus poutassou). Marine Biology Research, 2012. 8:475-487 DOI: 10.1080/17451000.2011.639778.

[58] Martin, P., F. Maynou, L. Recasens, and A. Sabatés, Cyclic fluctuations of blue whiting (Micromesistius poutassou) linked to open-sea convection processes in the northwestern Mediterranean. Fisheries Oceanography, 2016. 25:229-240 DOI: 10.1111/fog.12147.

[59] Remensan, M.P., K.K. Prajith, D. Raj, R. Joseph, and M.R. Boopendranath, Investigations on Aimed Midwater Trawling for Myctophids in the Arabian Sea. Fishery Technology, 2016. 53:190-196.

[60] Valinassab, T., G.J. Pierce, and K. Johannesson, Lantern fish (Benthosema pterotum) as a target for commercial exploitation in the Oman Sea. Journal of Applied Ichthyology, 2007. 23:573-577 DOI: 10.1111/j.1439-0426.2007.01034.x.

[61] Shanis, C.P.R., S.S. Salim, H. Manjebrayakath, U. Ganga, U. Manjusha, and N.G.K. Pillai, Deep-sea shrimp fishery operations in Keral coast: Problems and Prospects. International Journal of Fisheries and Aquatic Studies, 2014. 1:237-242.

[62] Prellezo, R., Exploring the economic viability of a mesopelagic fishery in the Bay of Biscay. ICES Journal of Marine Science, 2019. 76:771-779 DOI: 10.1093/icesjms/fsy001.

[63] McCauley, D.J., C. Jablonicky, E.H. Allison, C.D. Golden, F.H. Joyce, J. Mayorga, and D. Kroodsma, Wealthy countries dominate industrial fishing. Science Advances, 2018. 4:eaau2161 DOI: 10.1126/sciadv. aau2161.

[64] Roberts, C.M., Deep impact: the rising toll of fishing in the deep sea. Trends in Ecology & Evolution, 2002. 17:242-245 DOI: 10.1016/S0169-5347(02)02492-8.

[65] Food and Agriculature Organisation. Fishery Fact Sheet Iran Industrial midwater trawl lanternfishes fishery – Oman Sea, Iranian waters. 2012. Available from: http://firms.fao.org/firms/ fishery/683/en. [accessed 25 January 2019]

[66] Food and Agriculature Organisation. Lanternfishes: A potential fishery in the northern Arabian Sea? Review of the State of World Fishery Resources: Marine Fisheries. 1997. Available from: www.fao. org/docrep/003/w4248e/w4248e34.htm. [accessed 25 January 2019]

[67] Sebastine, M., K.K. Bineesh, E.M. Abdussamad, and G.K. Pillai, Mytophid fishery along the Kerala coast with emphasis on population characteristics and biology of the headlight fish, Diaphus watasei Jordan & Starks, 1904. Indian Journal of Fisheries, 2013. 60:7-11.

[68] Fernandez, T.J., P.M. Vipin, K. Pradeep, R. Ravi, M.P. Remesan, and M.R. Boopendranath, Myctophid discards from deep sea shrimp trawlers operating off south-west coast of Kerala. Indian Journal of Geo-Marine Science, 2015. 44:1053-1058.

[69] Kumar, D.V. Pioneer study on lanternfish at the Neendakara coast called off. 2017. Available from: www.newindianexpress.com/states/kerala/2017/jun/12/pioneer-study-on-lanternfish-at-the-neendakara-coast-called-off-1615581.html. [accessed 25 January 2019]

[70] Vipin, P.M., R. Ravi, T.J. Fernandez, K. Pradeep, M.R. Boopendranath, and M.P. Remensan,
 Distribution of myctophid resources in the Indian Ocean. Reviews in Fish Biology and Fisheries, 2012.
 22:423-436 DOI: 0.1007/s11160-011-9244-4.

[71] Goddard, S. and F.S. Ibrahim, Protein resources and aquafeed development in the Sultanate of Oman. Journal of Agriculture and Marine Sciences, 2015. 19:47-53.

[72] Hulley, P.A. and R.M. Prosch, Mesopelagic fish derivatives in the southern Benguela upwelling region. South African Journal of Marine Science-Suid-Afrikaanse Tydskrif Vir Seewetenskap, 1987. 5:597-611 DOI: 10.2989/025776187784522289.

[73] Iziko museums of South Africa. Lantern fish (myctophid) research. 2017. Available from: www.iziko. org.za/static/page/lantern-fish-myctophid-research. [accessed 25 January 2019]

[74] Hulley, P.A. Lanternfishes-Myctophidae. 1985. Available from: http://www.fao.org/docrep/010/ ah842e/ah842e00.htm. [accessed 25 January 2019]

[75] IFFO. Fishery By-Product Assessment Report (2016), issue No. 4; Issue Date Apr 14. 2016. Available from: www.iffo.net/files/iffoweb/approved-raw-materials/product/south-africa-lanternfish-byproduct-initial.pdf. [accessed 25 January 2019]

[76] Department of Agriculture Forestry and Fisheries. Status of the South African Marine Fishery Resources 2014. 2014. Available from: www.nda.agric.za/doaDev/sideMenu/fisheries/03_areasofwork/ Resources%20Research/STATUS%20OF%20THE%20SOUTH%20AFRICAN%20MARINE%20FISHERY%20 RESOURCES%202014%20WEB.pdf. [accessed 25 January 2019]

[77] International Council for the Exploration of the Sea. Historical Nominal Catches 1950-2010.2017. Available from: www.ices.dk/marine-data/dataset-collections/Pages/Fish-catch-and-stock-

assessment.aspx. [accessed 25 January 2019]

[78] Thorvik, T. Strategy for sustainable harvesting of mesopelagic species. 2017. Available from: www. imr.no/forskning/utviklingssamarbeid/nyheter/presentations_from_day_zero_of_nasf_2017/strategy_ for_sustainable_harvesting_of_mesopelagic_thorvik.pdf/en [accessed 25 January 2019]

[79] Marine Research Institute, Chapter 2.27 Pearlside in State of Marine Stocks in Icelandic Waters 2014/2015 and Prospects for the Quota Year 2015/2016, in Marine Research in Iceland. 2015, 182, 217 pp.

[80] Shotton, R. and M. Tanstad, B16. Southern Ocean, in in Food and Agriculture Organisation (2011) Review of the state of world marine fishery resources. FAO Fisheries and Aquaculture Technical Paper 569, pp 217-223. 2011.

[81] CCAMLR. CCAMLR Conservation Measure 32-02 (2012) Prohibition of directed fishing. 2012. Available from: www.ccamlr.org/en/measure-32-02-2012. [accessed 25 January 2019]

[82] Sanders, R., S.A. Henson, M. Koski, C.L. De La Rocha, S.C. Painter, A.J. Poulton, J. Riley, B. Salihoglu,
A. Visser, A. Yool, R. Bellerby, and A.P. Martin. The biological carbon pump in the North Atlantic.
Progress in Oceanography, 2015, 129: 200-218.

[83] Roberts, C.M., B.C. O'Leary and J.P. Hawkins. Climate change mitigation and nature conservation both require higher protected area targets. Phil. Trans. R. Soc. B, 2020, 375: 20190121. Dx.doi.org/10.1098/ rstb.2019.0121

[84] O'Leary, B.C. and C.M. Roberts. Ecological connectivity across ocean depths: Implications for protected area design. Global Ecology and Conservation, 2018, 15: e00431 https://doi.org/10.1016/j. gecco.2018.e00431

7.1 FIGURE 5 REFERENCES

International Council for the Exploration of the Sea. Historical Nominal Catches 1950-2010.
 2017. Available from: www.ices.dk/marine-data/dataset-collections/Pages/Fish-catch-and-stock-assessment.aspx. [accessed Sep 2019]

ii. Marine Research Institute, Chapter 2.27 Pearlside in State of Marine Stocks in Icelandic Waters 2014/2015 and Prospects for the Quota Year 2015/2016, in Marine Research in Iceland. 2015, 182, 217 pp.

iii. Prellezo, R., Exploring the economic viability of a mesopelagic fishery in the Bay of Biscay. ICES Journal of Marine Science, 2019. 76:771-779 DOI: 10.1093/icesjms/fsy001.

iv. The Economist. The Mesopelagic: Cinderella of the Oceans. 2017. Available from: https://www. economist.com/news/science-and-technology/21720618-one-least-understood-parts-sea-also-onemost-important. [accessed Sep 2019] v. Thorvik, T. Strategy for sustainable harvesting of mesopelagic species. 2017. Available from: www.imr.no/forskning/utviklingssamarbeid/nyheter/presentations_from_day_zero_of_nasf_2017/ strategy_for_sustainable_harvesting_of_mesopelagic_thorvik.pdf/en [accessed 25 January 2019]

vi. Shotton, R. and M. Tanstad, B16. Southern Ocean, in in Food and Agriculture Organisation (2011) Review of the state of world marine fishery resources. FAO Fisheries and Aquaculture Technical Paper 569, pp 217-223. 2011.

vii. Sebastine, M., K. Chakraborty, K.K. Bineesh, N.G.K. Pillai, E.M. Abdusamad, and K.K. Vijayan, Proximate composition and fatty acid profile of the myctophid Diaphus watasei Jordan & Starks, 1904 from the Arabian Sea. Indian Journal of Fisheries, 2011. 58:103-107.

viii. Sebastine, M., K.K. Bineesh, E.M. Abdussamad, and G.K. Pillai, Mytophid fishery along the Kerala coast with emphasis on population characteristics and biology of the headlight fish, Diaphus watasei Jordan & Starks, 1904. Indian Journal of Fisheries, 2013. 60:7-11.

ix. CCAMLR. CCAMLR Conservation Measure 32-02 (2012) Prohibition of directed fishing. 2012. Available from: www.ccamlr.org/en/measure-32-02-2012. [accessed Sep 2019]

x. Valinassab, T., G.J. Pierce, and K. Johannesson, Lantern fish (Benthosema pterotum) as a target for commercial exploitation in the Oman Sea. Journal of Applied Ichthyology, 2007. 23:573-577 DOI: 10.1111/j.1439-0426.2007.01034.x.

xi. Remensan, M.P., K.K. Prajith, D. Raj, R. Joseph, and M.R. Boopendranath, Investigations on Aimed Midwater Trawling for Myctophids in the Arabian Sea. Fishery Technology, 2016. 53:190-196.

xii. Food and Agriculature Organisation. Fishery Fact Sheet Iran Industrial midwater trawl lanternfishes fishery – Oman Sea, Iranian waters. 2012. Available from: http://firms.fao.org/firms/ fishery/683/en. [accessed 25 January 2019]

xiii. Food and Agriculature Organisation. Lanternfishes: A potential fishery in the northern Arabian Sea? Review of the State of World Fishery Resources: Marine Fisheries. 1997. Available from: www.fao. org/docrep/003/w4248e/w4248e34.htm. [accessed 25 January 2019]

xiv. Pillai, N.G.K., K.K. Bineesh, M. Sebastine, and K.V. Akhilesh, Lanternfishes (Myctophids): bycatch of deepsea shrimp trawlers operated off Kollam, south-west coast of India. Marine Fisheries Information Service T&E Ser., 2009. 202:1-4.

xv. Fernandez, T.J., P.M. Vipin, K. Pradeep, R. Ravi, M.P. Remesan, and M.R. Boopendranath, Myctophid discards from deep sea shrimp trawlers operating off south-west coast of Kerala. Indian Journal of Geo-Marine Science, 2015. 44:1053-1058.

xvi. Shanis, C.P.R., S.S. Salim, H. Manjebrayakath, U. Ganga, U. Manjusha, and N.G.K. Pillai, Deep-sea shrimp fishery operations in Keral coast: Problems and Prospects. International Journal of Fisheries and Aquatic Studies, 2014. 1:237-242.3

xvii. Kumar, D.V. Pioneer study on lanternfish at the Neendakara coast called off. 2017. Available from: www.newindianexpress.com/states/kerala/2017/jun/12/pioneer-study-on-lanternfish-at-the-

neendakara-coast-called-off-1615581.html. [accessed 25 January 2019]

xviii. Vipin, P.M., R. Ravi, T.J. Fernandez, K. Pradeep, M.R. Boopendranath, and M.P. Remensan, Distribution of myctophid resources in the Indian Ocean. Reviews in Fish Biology and Fisheries, 2012. 22:423-436 DOI: 0.1007/s11160-011-9244-4.

xix. Goddard, S. and F.S. Ibrahim, Protein resources and aquafeed development in the Sultanate of Oman. Journal of Agriculture and Marine Sciences, 2015. 19:47-53.

xx. de Koning, A.J., Properties of South African fish meal: a review. South African Journal of Science, 2005. 101:21-25.

xxi. Hulley, P.A. and R.M. Prosch, Mesopelagic fish derivatives in the southern Benguela upwelling region. South African Journal of Marine Science-Suid-Afrikaanse Tydskrif Vir Seewetenskap, 1987.
5:597-611 DOI: 10.2989/025776187784522289.

xxii. Hulley, P.A. and R.M. Prosch, Mesopelagic fish derivatives in the southern Benguela upwelling region. South African Journal of Marine Science-Suid-Afrikaanse Tydskrif Vir Seewetenskap, 1987.
5:597-611 DOI: 10.2989/025776187784522289.

xxiii. Iziko museums of South Africa. Lantern fish (myctophid) research. 2017. Available from: www. iziko.org.za/static/page/lantern-fish-myctophid-research. [accessed 25 January 2019]

xxiv. Department of Agriculture Forestry and Fisheries. Status of the South African Marine Fishery Resources 2014. 2014. Available from: www.nda.agric.za/doaDev/sideMenu/fisheries/03_areasofwork/ Resources%20Research/STATUS%20OF%20THE%20SOUTH%20AFRICAN%20MARINE%20FISHERY%20 RESOURCES%202014%20WEB.pdf. [accessed 25 January 2019]

xxv. IFFO. Fishery By-Product Assessment Report (2016), issue No. 4; Issue Date Apr 14. 2016. Available from: www.iffo.net/files/iffoweb/approved-raw-materials/product/south-africa-lanternfishbyproduct-initial.pdf. [accessed 25 January 2019]





BLUE MARINE FOUNDATION

3rd Floor South Building, Somerset House, Strand, London, WC2R 1LA

+44 0207 845 5850 info@bluemarinefoundation.com www.bluemarinefoundation.com